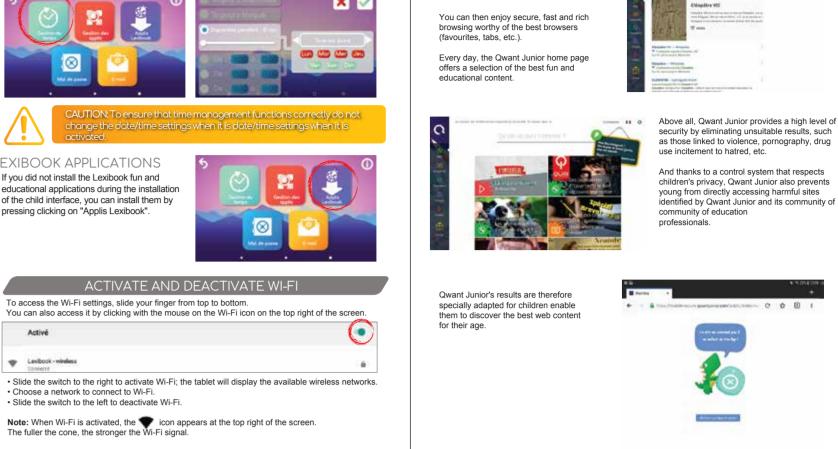




- Lexibook - wireless

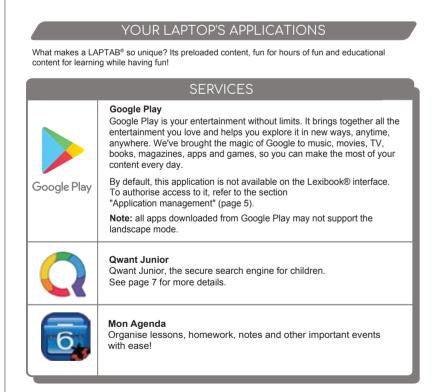
Choose a network to connect to Wi-Fi · Slide the switch to the left to deactivate Wi-Fi

The fuller the cone, the stronger the Wi-Fi signal.




click on the icon









Différences possibles avec le dernier programme officiel.


SWITCHING YOUR LAPTOP ON AND OFF


CHARGE YOUR LAPTOP


INSTALLATION Lexibook interface


Press "Get started". The installation of child interface will begin. The instruction for each step will appear on the screen. Click on the green arrow

If you want to read the full IM please go on the below link: ttps://www.lexibook.com/LT10EN/









SAFETY INSTRUCTIONS WARNING: THIS PRODUCT IS NOT A TOY AND ADULT SUPERVISION IS RECOMMENDED. 1. Read these instructions 2. Keep these instructions 3. Follow all instructions. RISK OF ELECTRIC SHOCK Heed all warnings.

8. Do not block any ventilation openings. Install according to the instructions.

WARNING: TO REDUCE THE RISK OF ELECTRIC SHOCK, DO NOT REMOVE COVER (OR BACK). DOES NOT CONTAIN ANY USER SERVICEABLE PARTS. REFER ALL SERVICING TO A QUALIFIED TECHNICIAN

The symbols mean

DANGEROUS VOLTAGE: The lightning flash with arrowhead symbol within a triangle is intended to alert the user to the presence of uninsulated "dangerous voltage" within the product's

enclosure that may be of sufficient magnitude to constitute a risk of electric shock to persons.

WARNING

The exclamation mark inside the triangle alerts the user to the presence of important operating and maintenance instructions accompanying the product.

• To reduce the risk of fire or electric shock, do not expose this appliance to rain or moisture. · Do not expose this apparatus to dripping or splashing and do not place objects filled with liquids, such as vases, on the apparatus.

The power plug is used as a disconnecting device and must always be easily accessible.

Batteries should only be charged by adults or children over the age of 8. Incorrect use of the power supply may cause electric shock. The lithium battery must only be used with this appliance. Do not dismantle the battery. Do not dispose of the battery in fire or water. To avoid the risk of fire, burns or damage to the battery, ensure that no metal objects come into contact with the battery terminals. Handle damaged or leaking batteries with great care. In the event of contact with the electrolyte, wash the affected area with soap and water. In the event of contact with the eyes, rinse with water for 15 minutes and seek medical advice. Do not charge the battery if the ambient temperature exceeds 45°C. To dispose of the battery, contact your local retailer and ask for information about local regulations on battery disposal

WARNING: Strong electromagnetic interference or electrostatic discharges may cause malfunction or data loss. If the device does not work properly, switch the tablet off and on again or reset it.

WARNING: Risk of explosion if the battery is incorrectly replaced. Only replace it with an identical or

Do not use this product on your lap for more than 30 minutes without taking at least a 5-minute break.

6. Do not use this product near water. 7. Clean only with a soft cloth.

9. To avoid overheating when the appliance is plugged in or switched on, do not leave it in an unventilated space,

such as a bag.

10. Do not place this apparatus near any heat sources such as electric baseboard heaters, cookers or other apparatus (including amplifiers).

11. Do not attempt to change the plug on the mains adaptor. If you are unable to insert it fully into the wall socket,

contact an electrician to replace the obsolete socket. 12. The power cable must be routed so that it is not likely to be walked on or pinched, particularly at the point

where it is plugged in or out of the appliance.

13. Only use attachments/accessories specified by the manufacturer. 14. Unplug this apparatus during lightning storms or when unused for long periods of time. 15. Refer all servicing to qualified service personnel. Servicing is required when the apparatus has been

fallen into the apparatus, the apparatus has been exposed to rain or moisture, or has been dropped. 16. Do not overload the electrical socket. Only use the power source as indicated. 17. Use only replacement parts specified by the manufacturer.

18. After servicing or repairing this product, ask the service technician to perform a safety check 19. Keep the appliance away from all metal objects (coins, keys, etc.). Do not leave it near magnetic fields which could cause data loss or damage the device.

20. Do not drop the device. Do not expose it to shocks, friction or impact. When transporting the device, place it in a protective case. 21. Protect the equipment from damp and rain. If it gets wet, wipe it dry immediately.

22. Do not touch the power cord when your hands are wet and do not pull on the charger to unplug it. 23. To avoid losing data, remember to make a backup (computer or paper) of the information stored in the device. 24. To avoid any interference, do not use the device next to other electronic devices, a pacemaker or near

medical equipment. 25. Switch off the device in areas where there is a risk of explosion and when travelling by air. Do not expose the device to direct sunlight or any other extreme sources.

28. Do not attempt to dismantle the appliance, as this will invalidate the warranty.

29. Do not put sharp objects in direct contact with the surface and do not spray cleaning products directly onto the

31. The power socket must be installed close to the equipment and must be easily accessible. 32. Keep a minimum distance around the equipment to ensure adequate ventilation.

33. The ventilation openings must not be blocked by objects such as newspapers, tablecloths, curtains, etc. 34. Do not place naked flames such as lighted candles on the appliance.

30. Do not apply strong pressure to the screen or place objects on it. This could damage the screen.

36. Batteries must be disposed of properly. To protect the environment, dispose of them in special collection bins. WARNING ABOUT EPILEPSY

To be read before using a video game by yourself or your child.

I. - Precautions to be taken in all cases when using a video game. Avoid playing games if you are tired or sleep-deprived.

Make sure you play in a well-lit room by moderating the brightness of your screen. When using a video game that is likely to be connected to a screen, play at a safe distance from the TV screen and as far away from it as possible. television screen and as far away as the connection cable allows. During use, take breaks of ten to fifteen minutes every hour.

II. - Warning on epilepsy. Any questions? Let's talk about it!

Some people are prone to epileptic seizures, including loss of consciousness, when they see certain types of strong light stimuli: rapid succession of images or repetition of simple geometric figures, lightning or explosions. These people are at risk of seizures when they play certain video games containing such stimuli, even though

they have no medical history or have never been subject to epileptic seizures themselves.

If you or a member of your family has ever experienced epilepsy-related symptoms (seizures or loss of consciousness) in the presence of light stimulation, consult your doctor before using the product. Parents should also pay particular attention to their children when they play video games. If you or your child experience any of the following symptoms: dizziness, blurred vision, eye or muscle twitching, orientation problems, involuntary movements or convulsions, or momentary loss of consciousness, stop playing immediately and

Precautions to be taken in all cases when using a video game:

Don't stand too close to the screen.
Preferably play video games on a small screen. · Avoid playing games if you are tired or sleep-deprived.

Make sure you play in a well-lit room.
During use, take 10 to 15 minute breaks every hour.

CAUTION: Prolonged use of the laptop could damage the user's health.

MAINTENANCE AND WAR

To avoid fire or electric shock, switch off the appliance when cleaning. Clean the appliance by wiping it with a dust cloth as you would a piece of furniture, excluding any detergent. Clean and wipe the screen with care. This product is covered by our one (1) year guarantee, with the exception of the built-in battery, which is guaranteed for six (6) months. To make a claim under the warranty or for after-sales service, you must contact your retailer with your proof of purchase. Our guarantee covers material or assembly defects attributable to the manufacturer, excluding any deterioration resulting from failure to follow the instructions for use or any untimely intervention on the item (such as dismantling, exposure to heat or humidity, etc.). The guarantee does not cover screen breakage or any damage caused by the use of an adapter other than the one supplied. As part of our ongoing efforts to improve, we may modify the colours and details of the product shown on our website. and details of the product shown on the packaging and in this manual.

WARNING! Keep this manual as it contains important information about using all the functions of your tablet, including, depending on the model, the activation of certain product functions by code. If you create a scheme or password to protect access to your tablet, it is your responsibility to keep it and write it down carefully in an accessible place that you will remember. If you forget your password, our technicians will need to re-establish access to your tablet. An estimate will be provided on request and invoiced once the estimate has been accepted. Furthermore, in the event of a reset, the user risks losing all the data on the tablet.

Designed and developed in Europe - Made in China

Google, Android, Google Play and other marks are trademarks of Google LLC.

All trademarks are the property of their respective companies. ©gwant.com 2019, all rights reserved. Magma Mobile™, all rights reserved ©READera

Any questions? Let's talk! If you have an after-sales problem or a complaint, please write to savcomfr@lexibook.com

www.lexibook.com

To avoid damaging your hearing, do not listen at full volume for long periods long periods. Make sure that the player volume is set to a low level to a low level to a low level or turn off the player before you leave. Make sure

CAUTION: Prolonged exposure to high volumes of sound, particularly when wearing headphones or earphones, can lead to temporary or permanent hearing loss. For this reason, turn down the volume before plugging in headphones or earphones.

WARNING: At full power, prolonged listening to the tablet can damage the user's ear. the user's ear.

Information on environmental protection Any used electrical appliance is a recyclable material and should not be disposed of as household waste! Please support us by making an active contribution to conserving resources

Disposal of the battery in this product (Applicable to countries with separate collection systems) This symbol indicates that the battery

contained in this product must not be disposed of with household waste as stipulated in European Directive 2013/56/EU. Used batteries must be disposed of separately from household waste, at collection centres approved by the government or local authorities. The

correct disposal of your used batteries and accumulators will avoid any harmful consequences for the environment and your own health. We strongly recommend that you take your product to a waste collection site and ask a professional to remove the rechargeable battery. Find out about the collection system for electrical and electronic products and rechargeable batteries. Never dispose of the product and used batteries with household waste and follow the rules of your local authority. For more information on how to dispose of your used batteries, contact your local council or waste collection centre.

SIMPLIFIED EU DECLARATION OF CONFORMITY PO Box 59. SOUTH MOLTON.

6 avenue des Andes, Building 1

declare under our sole responsibility that the product

Designation: LAPTAB®
Reference / type: LT10EN
SAR: 0.291W/kg

United Kingdom & Ireland For after-sales service, please contact us at savcomfr@lexibook.com

The undersigned, Lexibook Limited, declares that the radio equipment of type LT10EN is in conformity with The full text of the EU Declaration of Conformity is available at the following web address:



http://www.lexibook.com/doc/lt10/lt10 1.pdf



LT10ENIM Size: 805mm (W) x 180mm (H) Design code: 327